


Eric Benavidez, Graham W. Wilson, Univ. of Kansas



(GEANT4)

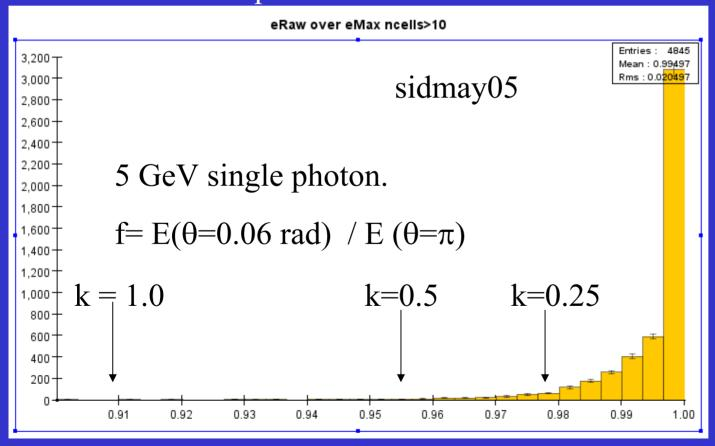
- Reminder that the ECAL resolution is too large in at least some of the simulations that have been carried out.
- See http://heplx3.phsx.ku.edu/~graham/sid ECAL G4.pdf
- Not sure what the status is on this, but I suspect it's still not really resolved? Could be mitigated by burning lots of CPU

Clustering Studies (Eric)

- See writeup and code at http://heplx3.phsx.ku.edu/~eric/project-code/
- Using Fixed Cone and Nearest-Neighbor Clusterers. Studies of parameters for photon-finding.
 - Reject conversions before ECAL in studies
- Energy and position resolution studies.
- Transverse discriminants.
 - mass

Fixed Cone Clustering

We measured a clustering "efficiency" for a given cone angle, as the fraction of photons which resulted in at most $k \sigma$ of the actual deposited energy escaping the cone, where σ is the expected EM resolution.



For $\sigma/E = 20\% / \sqrt{E}$, k = 0.25,

corresponds to f > 0.978

Fixed Cone Clustering

We measured a clustering "efficiency" for a given cone angle, as the fraction of photons which resulted in at most $k \sigma$ of the actual deposited energy escaping the cone, where σ is the expected EM resolution.

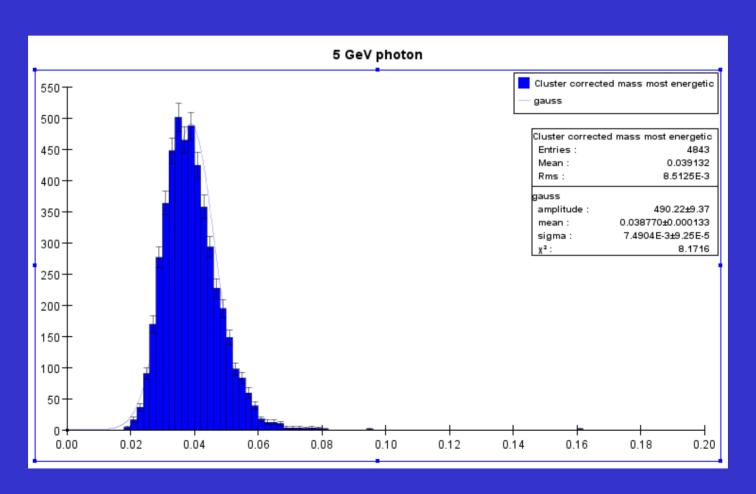
For photons, fixed cone algorithm:

Opening angle (rad)	k	Efficiency (%)	Energy (GeV)	σ (GeV)
0.03	0.10	16.5 ± 0.5	4.891 ± 0.007	0.441 ± 0.005
	0.25	44.7 ± 0.7		
	0.50	80.4 ± 0.6		
	1.00	98.72 ± 0.16		
0.06	0.10	81.7 ± 0.6	5.012 ± 0.007	0.448 ± 0.005
	0.25	96.2 ± 0.3		
	0.50	99.34 ± 0.12		
	1.00	99.88 ± 0.05		
0.09	0.10	91.3 ± 0.4	5.025 ± 0.007	0.445 ± 0.005
	0.25	98.64 ± 0.17		
	0.50	99.67 ± 0.08		
	1.00	99.92 ± 0.04		

Suggests a cone angle of 60 mrad to avoid deleterious effects on single EM particles.

For PFA application, a tighter cone is needed?

Cluster Mass for Photons



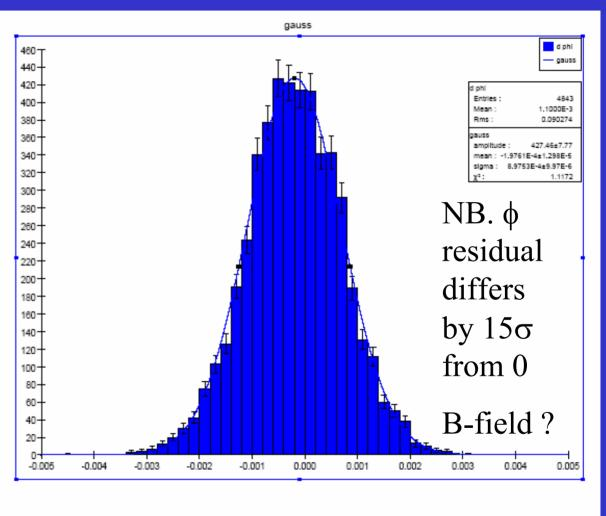
Cluster Mass (GeV)

Angular Resolution Studies

5 GeV photon at 90°, sidmay05 detector.

Phi resolution of 0.9 mrad *just* using cluster CoG.

=> θ_{12} resolution of 2 mrad is reasonable for spatially resolved photons.



NB Previous study (see backup slide, shows that a factor of 5 improvement in resolution is possible, (using 1mm pixels!) at fixed R)

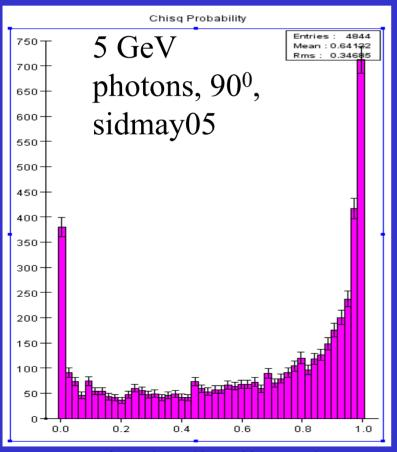
Longitudinal HMatrix

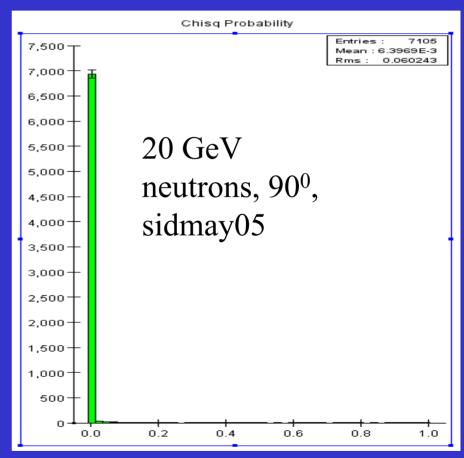
- Developed by Norman Graf.
- Compare observed fractional energy deposition per layer with the average behavior of an ensemble of photons including correlations.
- Current default implementation has a measurement vector with 31 variables: 30 fractional energies per layer and the logarithm of the energy.
- Method: calculate, $\chi^2 = D^T M^{-1} D$ where D is the difference vector, D = $(x_i x_{ave})$ (i=0,30) and M is the covariance matrix of the 31 variables.
- We're investigating the performance and are in a position to support development of other discriminants using the same technique, eg a transverse HMatrix.
 - Using FixedCone Clustering with θ =60 mrad.
- Currently it's a leading candidate for the photon-ID in the PFA, where high efficiency is a must (also see Steve Kuhlmann's talk).

Hmatrix Performance

These photons used for evaluating the expected fractions and the covariance

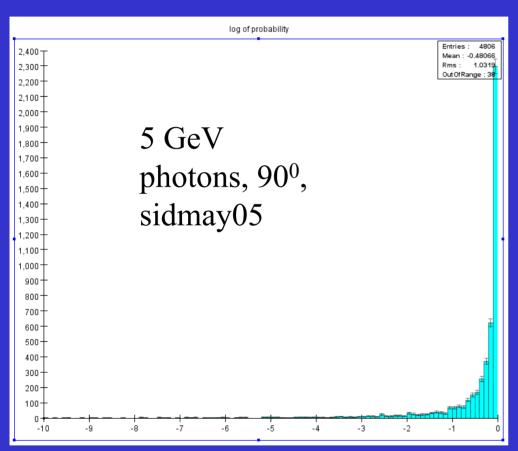
matrix, M.

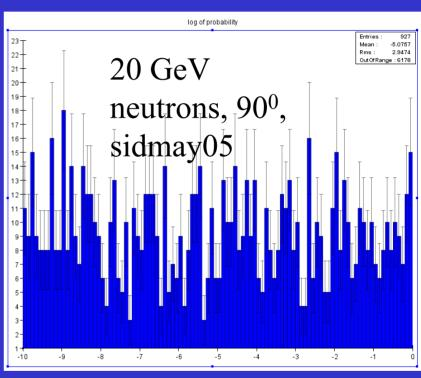




Not perfectly distributed but a lot of discrimination

Hmatrix Performance





Eg. cut at p >
$$10^{-10}$$
 => eff (γ) = 99.2%, eff (n) = 9.3%
p > 10^{-5} => eff (g) = 98%, eff (n) = 4.6%

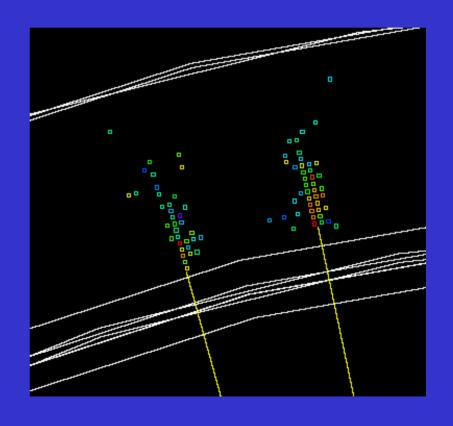
Using π^0 mass constraint to improve particle flow?

Study prompted by looking at event displays like this one of a 5 GeV π^0 in sidmay05 detector.

Here photon energies are (3.1, 1.9 GeV), and clearly the photons are very well resolved.

Prompt π^0 's make up most of the EM component of the jet energy.

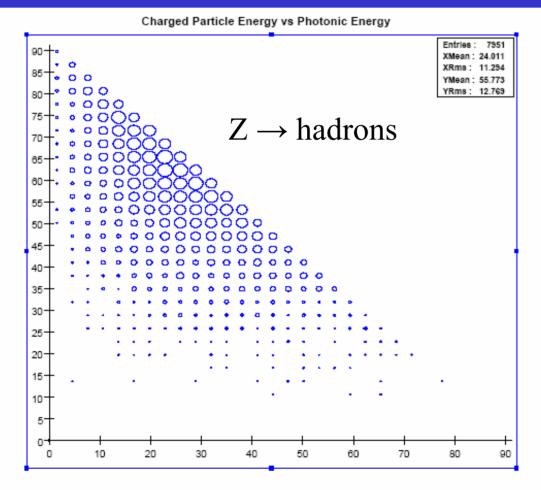
See slides at http://heplx3.phsx.ku.edu/~graham/gww_sid_july27.pdf



PFA "Dalitz" Plot

Also see: http://heplx3.phsx.ku.edu/~graham/lcws05 slacconf gwwilson.pdf

"On Evaluating the Calorimetry Performance of Detector Design Concepts", for an alternative detector-based view of what we need to be doing.



On average, photonic energy only about 30%, but often much greater.

γ , π^0 , η^0 rates measured at LEP

		JETSET	HERWIG			
	OPAL	ALEPH [6]	DELPHI [9]	L3 [10–12]	7.4	5.9
photon						
x_E range	0.003 - 1.000	0.018-0.450				
N_{γ} in range	16.84 ± 0.86	7.37 ± 0.24				
N_{γ} all x_E	20.97 ± 1.15				20.76	22.65
π^0						
x_E range	0.007 - 0.400	0.025 - 1.000	0.011 - 0.750	0.004 - 0.150		
N_{π^0} in range	8.29 ± 0.63	4.80 ± 0.32	7.1 ± 0.8	8.38 ± 0.67		
N_{π^0} all x_E	9.55 ± 0.76	9.63 ± 0.64	9.2 ± 1.0	9.18 ± 0.73	9.60	10.29
η						
x_E range	0.025 - 1.000	0.100-1.000		0.020 - 0.300		
N_{η} in range	0.79 ± 0.08	0.282 ± 0.022		0.70 ± 0.08		
N_{η} all x_E	0.97 ± 0.11			0.91 ± 0.11	1.00	0.92
$N_{\eta} x_p > 0.1$	0.344 ± 0.030	0.282 ± 0.022			0.286	0.243

Consistent with JETSET tune where 92% of photons come from π^0 's.

Some fraction is nonprompt, from K_S^0 , Λ decay

9.6 π^0 per event at Z pole

Investigating π^0 Kinematic Fits

- Standard technique for π^0 's is to apply the mass constraint to the measured $\gamma\gamma$ system.
- Setting aside for now the combinatoric assignment problem in jets, I decided to look into the potential improvement in π^0 energy measurement.
- In contrast to "normal ECALs", the Si-W approach promises much better measurement of the $\gamma\gamma$ opening distance, and hence the opening angle at fixed R. This precise $\theta_{\gamma\gamma}$ measurement therefore potentially can be used to improve the π^0 energy resolution.
- How much?, and how does this affect the detector concepts?

Methodology

- Wrote toy MC to generate 5 GeV π^0 with usual isotropic CM decay angle (dN/dcos θ * = 1).
- Assumed photon energy resolution (σ_E/E) of 16%/ \sqrt{E} .
- Assumed γ – γ opening angle resolution of 2 mrad.
- Solved analytically from first principles, the constrained fit problem under the assumption of a diagonal error matrix in terms of $(E_1, E_2, 2(1-\cos\theta_{12}))$, and with a first order expansion.
 - Note. $m^2 = 2 E_1 E_2 (1 \cos \theta_{12})$
- π0 kinematics depends a lot on cos θ*. Useful to define the energy asymmetry, $a ≡ (E_1-E_2)/(E_1+E_2) = cos θ$ *.

π^0 mass resolution

• Can show that for $\sigma_E/E = c_1/\sqrt{E}$ that $\Delta m/m = c_1/\sqrt{\left[(1-a^2) E_{\pi^0}\right]} \oplus 3.70 \Delta\theta_{12} E_{\pi^0} \sqrt{(1-a^2)}$

So the mass resolution has 2 terms

- i) depending on the EM energy resolution
- ii) depending on the opening angle resolution

The relative importance of each depends on $(E_{\pi 0}, a)$

π^0 mass resolution

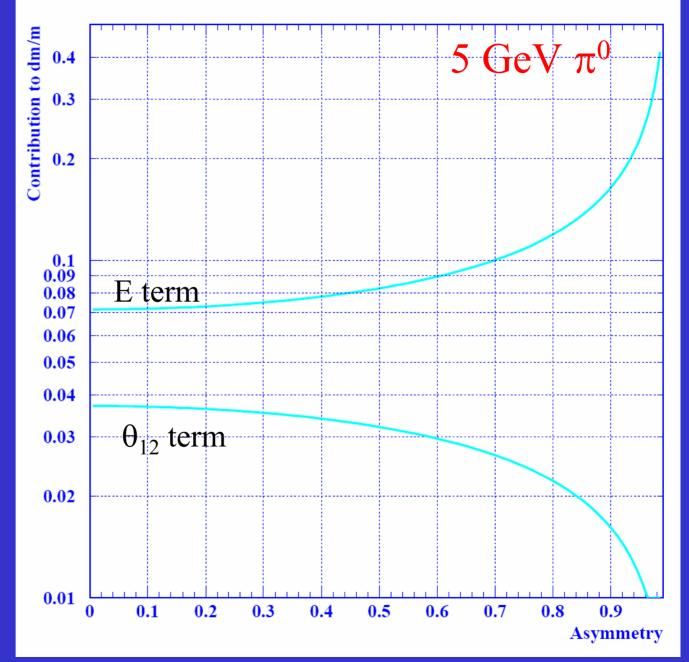
Plots assume:

$$c_1 = 0.16 \text{ (SiD)}$$

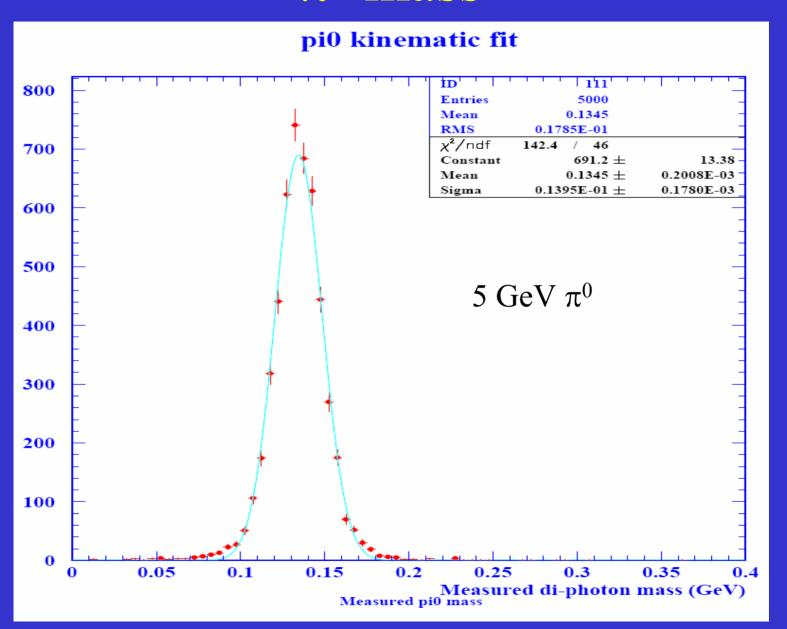
 $\Delta\theta_{12} = 2 \text{ mrad}$

For these detector resolutions, 5 GeV π^0 mass resolution dominated by the E term





π^0 mass

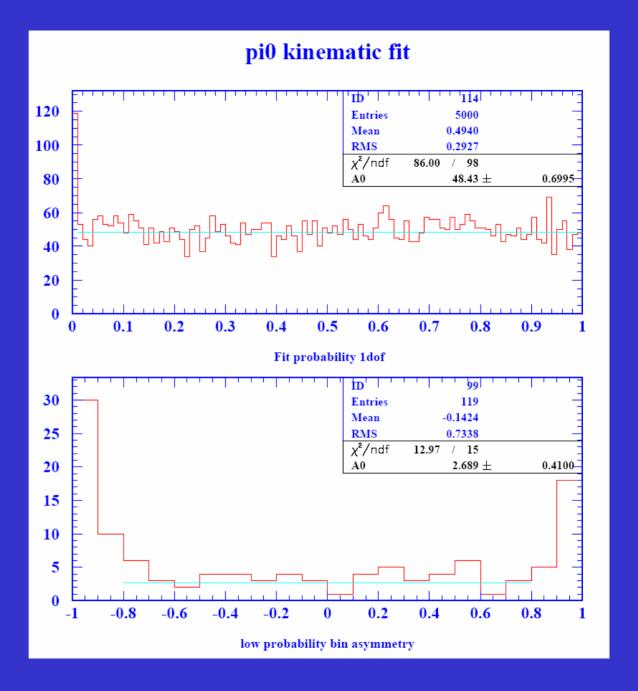


Fit quality

Probability distribution flat (as expected).

$$a = (E_1 - E_2)/(E_1 + E_2)$$

Spike at low probability corresponds to asymmetric decays (|a|≈1). I think I need to iterate using the fitted values for the error estimation . . .

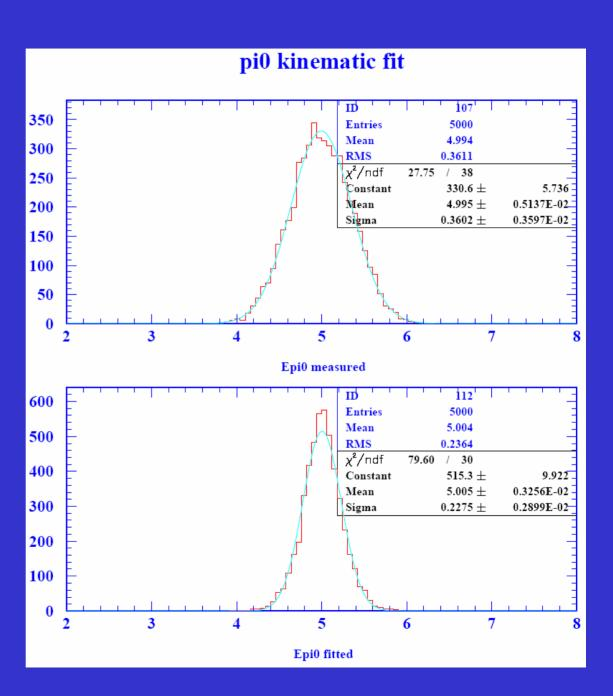


π^0 energy

Measured

Fitted (improves from 0.36 GeV to 0.23 GeV)

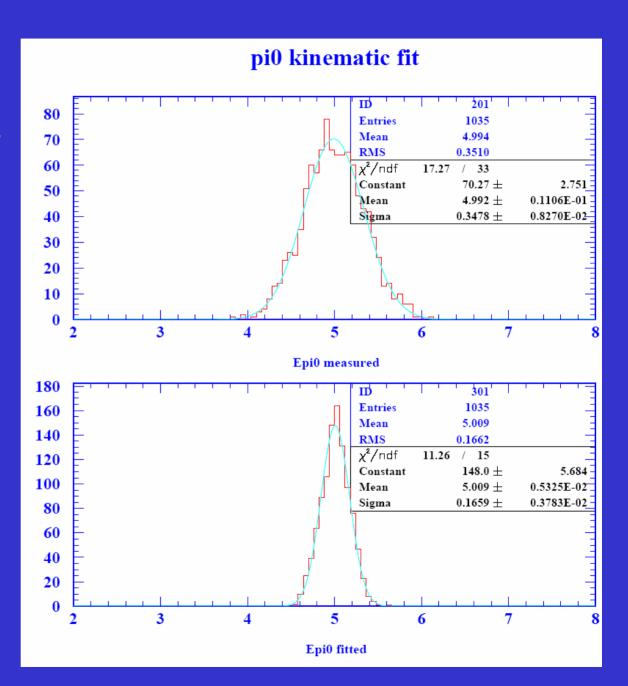
(factor of 0.64!!)



π^0 energy for |a| < 0.2

Improvement most dramatic:

 $0.35 \rightarrow 0.17$

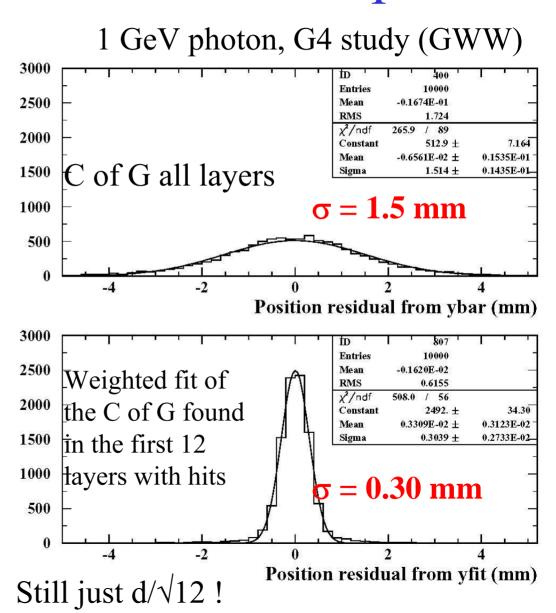


Position resolution from simple fit

Neglect layer 0 (albedo)

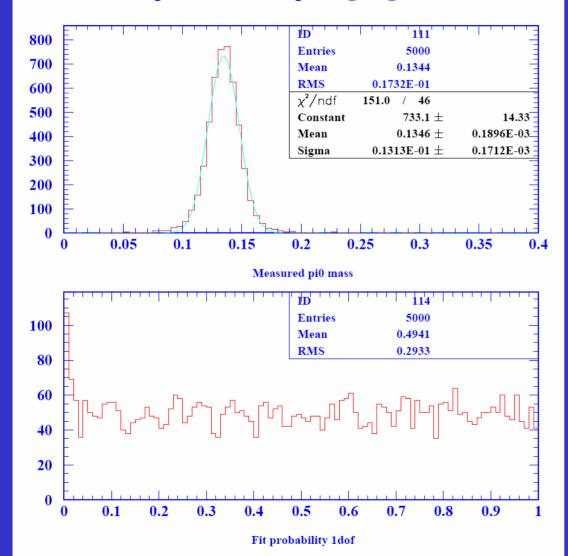
Using the first 12 layers with hits with E>180 keV, combine the measured C of G from each layer using a least-squares fit (errors varying from 0.32mm to 4.4mm). Iteratively drop up to 5 layers in the "track fit".

Position resolution does indeed improve by a factor of 5 in a realistic 100% efficient algorithm!



5 GeV π^0 , 4 times better θ_{12} resolution

5 GeV pi0, 0.5 mrad opening angle resolution



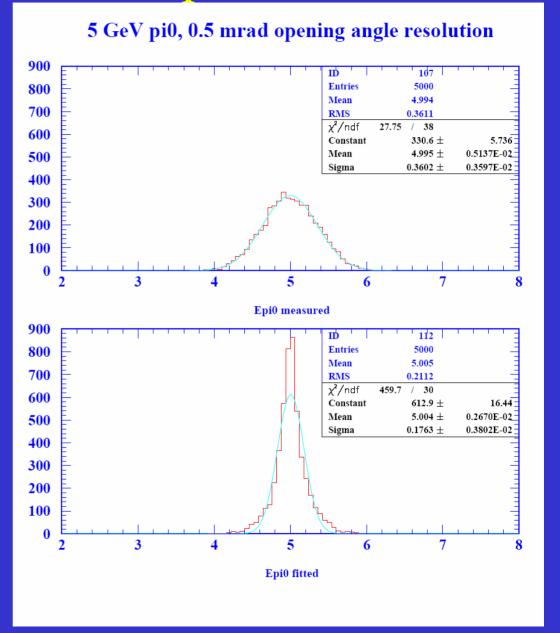
Not much change in mass resolution (dominated by Eterm)

Fit still works.

π^0 energy resolution improvement

Dramatic!

Factor of 2 for ALL asymmetries.

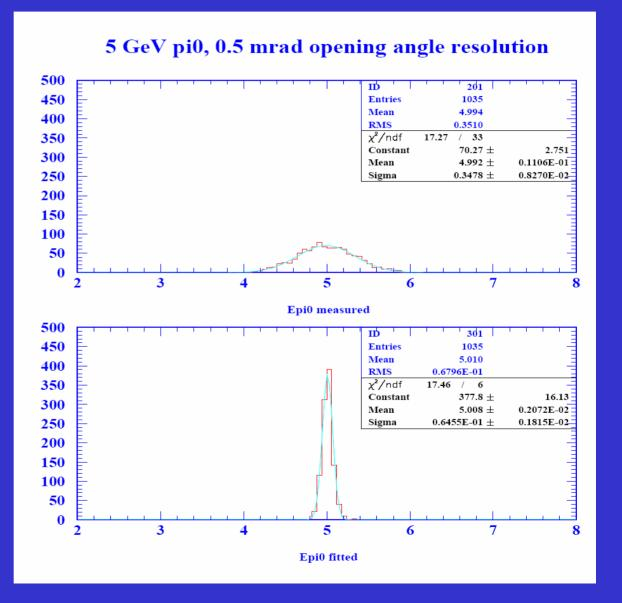


π^0 energy resolution improvement

|a| < 0.2

Improves by a factor of 0.35/0.065.

i.e. a factor of 5!



π^0 1-C Fit Conclusions

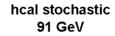
- \square π^0 constrained fit has a lot of potential to improve the π^0 energy resolution.
- Will investigate in more detail actual γ – γ separation capabilities.
 - Puts a high premium on angular resolution if this is as useful as it looks.
- Looks worthwhile to also look into the assignment problem.
- May have some mileage for reconstructing the π^0 's in hadronic interactions.

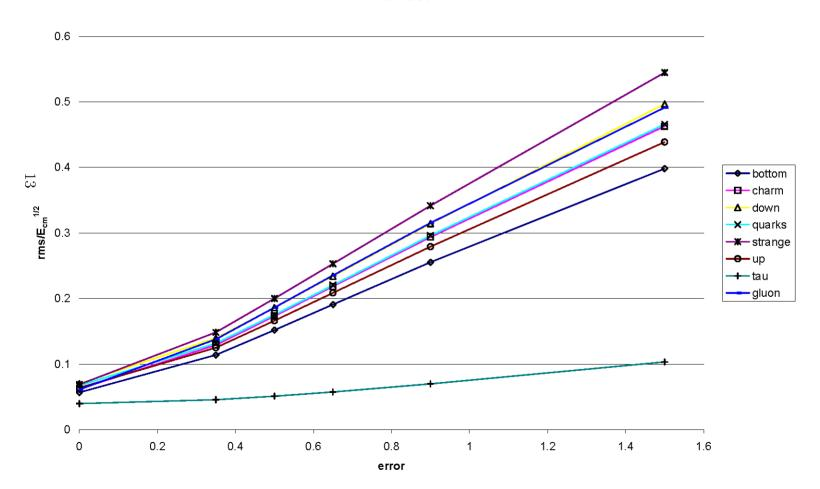
Talk Summary

• Several topics developed over the summer.

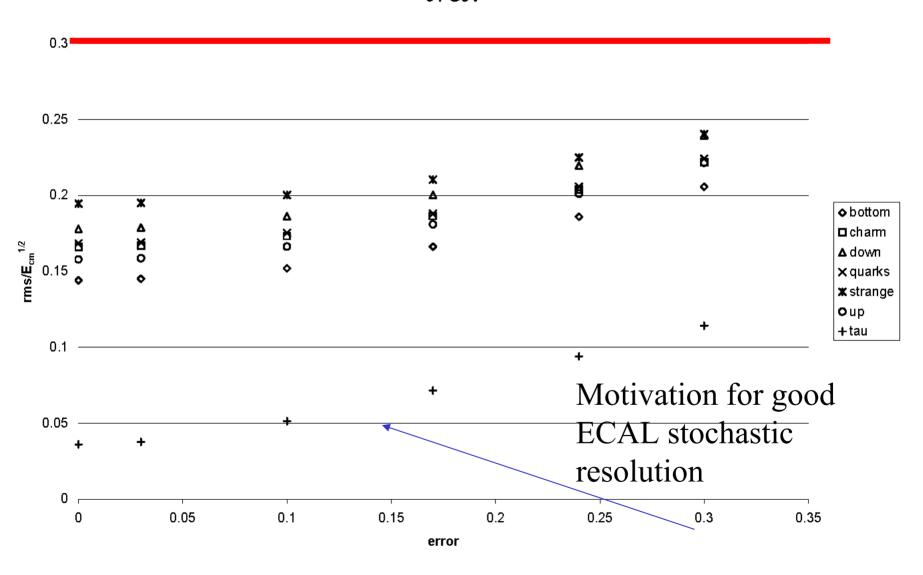
 Now up to speed on some of the reconstruction software. Together with Carsten Hensel, we expect to be able to contribute to several interesting topics during Snowmass.

Backups



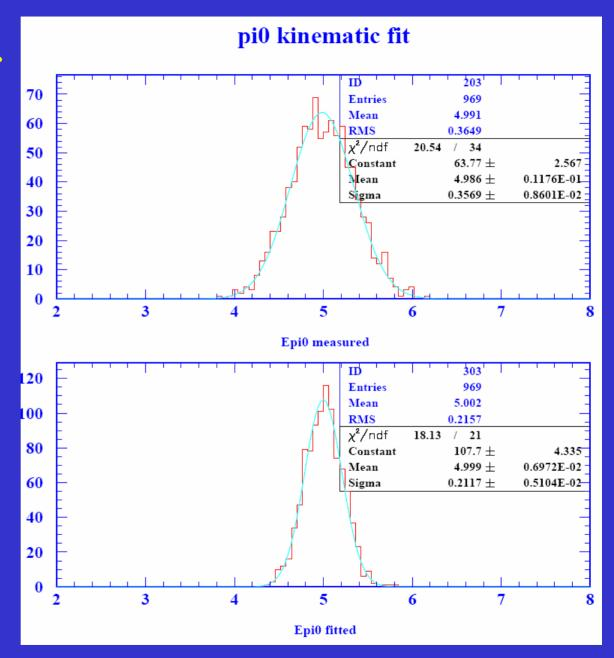


emcal stochastic 91 GeV



π^{0} energy for 0.4 < |a| < 0.6

Improvement from 0.36 to 0.21

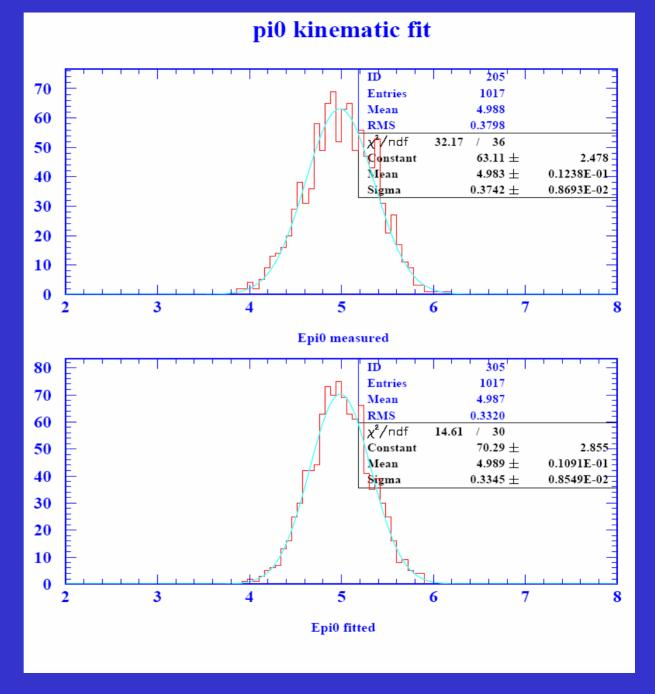


π^0 energy for |a| > 0.8

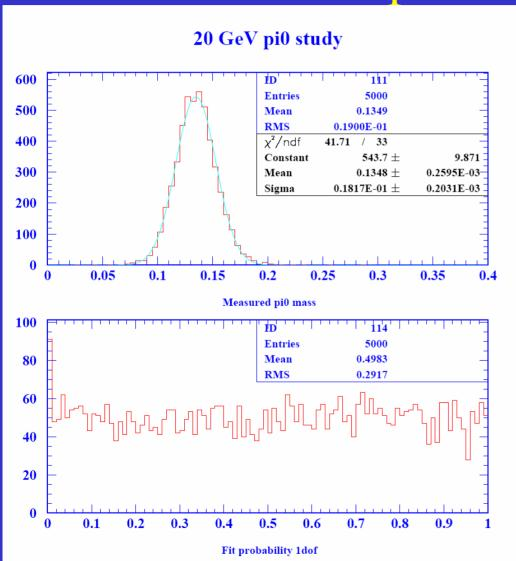
Improvement not so great.

(as expected)

0.37 -> 0.33



20 GeV π^0 , same resolution assumptions



Mass resolution degrades as expected.

Constrained fit still works OK.

π^0 mass resolution

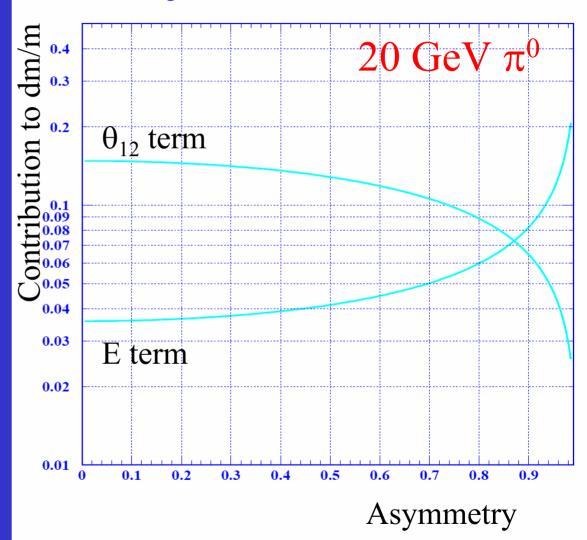
Plots assume:

$$c_1 = 0.16 \text{ (SiD)}$$

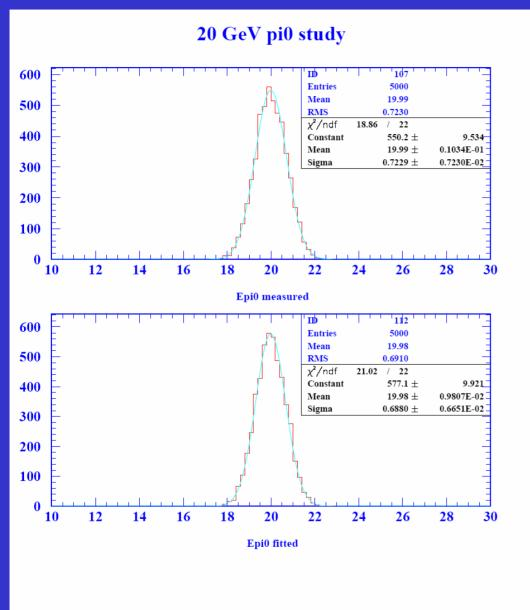
$$\Delta\theta_{12} = 2 \text{ mrad}$$

For these detector resolutions, 20 GeV π^0 mass resolution dominated by the θ_{12} term (=> KF less helpful)





20 GeV π^0 , same resolution assumptions



Constrained fit

⇒ No significant improvement.

(as expected)